






Annual Drinking Water Quality Report

January 1 – December 31, 2024



Water System 2310005
April 2025
Greer Commission of Public Works
Greer, South Carolina
(864) 848-5500

We are pleased to present to you this year's Annual Drinking Water Quality Report for the period of January 1 through December 31, 2024. This report is intended to provide you with important information about your drinking water and the efforts made by Greer CPW to provide safe drinking water. For more information regarding this report, please contact our Water Plant Manager at (864) 848-5527. We want our valued customers to be informed about their water quality. If you want to learn more, please attend any of our regularly scheduled public meetings. They are typically held on the fourth Monday of each month at our Administration & Operations center at 301 McCall Street in Greer. Call our main phone number (864) 848-5500 to confirm the day and time. The results of extensive laboratory testing for hundreds of potential contaminants show that our drinking water had no violations of water quality standards. We strive to continue to supply Greer and the surrounding area with drinking water that exceeds all Federal and State requirements.

The U.S. EPA wants you to know that drinking water, including bottled water, may reasonably be expected to contain at least small amounts of some contaminants. The presence of contaminants does not necessarily indicate that water poses a health risk. More information about contaminants and potential health effects can be obtained by calling the EPAs Safe Drinking Water Hotline at (800) 426-4791.

In order to ensure that tap water is safe to drink, EPA prescribes regulations which limit the amount of certain contaminants in water provided by public water systems. FDA regulations establish limits for contaminants in bottled water which must provide the same protection for public health. Some people may be more vulnerable to contaminants in drinking water than the general population.

Immunocompromised persons such as persons with cancer undergoing chemotherapy, persons who have undergone organ transplants, people with HIV/AIDS or other immune system disorders, some elderly and infants can be particularly at risk from infections. These people should seek advice about drinking water from their health care providers. EPA/CDC guidelines on appropriate means to lessen the risk of infection by Cryptosporidium and other microbial contaminants are available from the Safe Drinking Water Hotline listed above.

Required general statement about drinking water sources- The sources of drinking water (both tap water and bottled water) include rivers, lakes, streams, ponds, reservoirs, springs, and wells. As water travels over the surface of the land or through the ground, it dissolves naturally-occurring minerals and, in some cases, radioactive material, and can pickup substances resulting from the presence of animals or from human activity. Contaminants that may be present in source water include:

- Microbial contaminants, such as viruses and bacteria, which may come from sewage treatment plants, septic systems, agricultural livestock operations, and wildlife.
- Inorganic contaminants, such as salts and metals, which can be naturally-occurring or result from urban storm water runoff, industrial or domestic wastewater discharges, oil and gas production, mining, or farming.
- Pesticides and herbicides, which may come from a variety of sources such as agriculture, urban storm water runoff, and residential uses.
- Organic chemical contaminants, including synthetic and volatile organic chemicals, which are by-products of
 industrial processes and petroleum production, and can also come from gas stations, urban storm water
 runoff, and septic systems.
- Radioactive contaminants, which can be naturally-occurring or be the result of oil and gas production and mining activities.

The South Carolina Department of Environmental Services (SCDES) Watershed Program has traditionally shared extensive water quality information through published Watershed Water Quality Assessments. These assessments have been replaced by the SC Watershed Atlas. The web-based application brings the Agency's most current and comprehensive watershed and water quality information into a user-friendly, statewide application. This searchable atlas includes watershed descriptions, base maps, water quality assessments and trends, use support, monitoring sites, permitted facilities, MS4s, TMDLs and much more. Learn more and view the atlas at: https://gis.dhec.sc.gov/watersheds/.

Este informe contiene información muy importante sobre el agua que usted bebe. Tradúzcalo ó hable con alguien que lo entienda bien.



Annual Drinking Water Quality Data

Results are for January 1st - December 31st, 2024

2024 Primary Drinking Water Standards

Da us us atau	11	\ /: = = +: =	Danier Datastad	History I amed Data stand	NACI.	NACLC	Danaible Carres
Parameter	Units	Violation	Range Detected	Highest Level Detected	MCL	MCLG	Possible Sources
INORGANIC COMPOUNDS							
Fluoride	ppm	NO	0.59 - 0.59	0.59	4	4	Drinking Water Additive to prevent tooth decay
Nitrate [measured as Nitrogen]	ppm	NO	0.23 - 0.23	0.23	10	10	Erosion, Fertilizer runoff
ORGANIC COMPOUNDS							
TOC (Total Organic Carbon)	NA	NO	Avg. Removal Rate 45.9%	Range (% Removal) 42.6% - 56.2%		emoval Rate	Naturally occuring in the environment

Parameter	Units	Violation	Range Detected	Highest Level Detected	MCL	MCLG	Possible Sources
DISINFECTANTS							
Chloramine	ppm	NO	2.00 - 2.00	2.00	4	< 3.0	Drinking water additive to control microbe formation
Total Trihalomethanes (TTHM)	ppb	NO	13.81 - 36.05	24.00 (LRAA)	80	0	By-Product of Disinfection
Total Haloacetic Acids (HAA5)	ppb	NO	12.54 - 49.45	22.00 (LRAA)	60	0	By-Product of Disinfection

Parameter	Units	Violation	Range Detected	Highest Level Detected	MCL	MCLG	Possible Sources
RADIOACTIVE CONTAMINANTS							
Combined Radium 226/228	pCi/L	NO	0.56 - 0.56	0.56	5	0	Erosion of natural deposits

Parameter	Units	Violation	Range Detected	Highest Level Detected	MCL	MCLG	Possible Sources
VOLATILE ORGANIC CONTAMINA	ANTS						
Chlorobenzene	ppb	NO	1.29 - 1.29	1.29	100	100	Runoff from herbicide used on row crops

2024 Microbial and Physical Characteristics

Parameter	Units	Violation	Range Detected	Highest Level Detected	MCL	MCLG	Possible Sources
Total Coliform	% Pos	NO I	0	0	< 5%	0	Human and animal waste
	Monthly						found in the environment
Turbidity	NTU	NO	0.030 - 0.071	0.071	< 0.30	< .10	Soil Runoff

Turbidity measurements reported above are based on individual filter effluents and the combined filter effluent prior to post treatment chemical additions.

Turbidity compliance is based on a treatment technique (TT) of removing turbidity to levels below 0.30 NTU in 95% of samples collected. Turbidity is the measurement of clarity in the water. We monitor turbidity because it is a good indicator of the effectiveness of our filtration system.

2022 Lead and Copper - (Next Round of Sampling due Summer 2025)

Parameter	Units	Violation	90th Percentile Action Level	90th Percentile	Range Detected	Sample Sites Exceeding	Possible Sources	
Lead - Customer Plumbing	ppb	NO	15	3.000	0-11	0	Corrosion of Household Plumbing	
Copper - Customer Plumbing	ppm	NO	1.30	0.092	0.008-2.21	1	Corrosion of Household Plumbing	

Exposure to lead in drinking water can cause serious health effects in all age groups. Infants and children can have decreases in IQ and attention span. Lead exposure can lead to new learning and behavior problems or exacerbate existing learning and behavior problems. The children of women who are exposed to lead before or during pregnancy can have increased risk of these adverse health effects. Adults can have increased risks of heart disease, high blood pressure, kidney or nervous system problems. Lead can cause serious health problems, especially for pregnant women and young children. Lead in drinking water is primarily from materials and components associated with service lines and home plumbing. Greer CPW is responsible for providing high quality drinking water and removing lead pipes, but cannot control the variety of materials used in plumbing components in your home. You share the responsibility for protecting yourself and your family from the lead in your home plumbing. You can take responsibility by identifying and removing lead materials within your home plumbing and taking steps to reduce your family's risk. Before drinking tap water, flush your pipes for several minutes by running your tap, taking a shower, doing laundry or a load of dishes. You can also use a filter certified by an American National Standards Institute accredited certifier to reduce lead in drinking water. If you are concerned about lead in your water and wish to have your water tested, contact Greer CPW at LCR@greercpw.com or 864-848-5500 . Information on lead in drinking water, testing methods, and steps you can take to minimize exposure is available at http://www.epa.gov/safewater/lead.

ADDITIONAL INFORMATION ABOUT YOUR DRINKING WATER

2023-2024 Greer CPW Data for Unregulated Contaminant Monitoring Rule 5

Our water system has sampled for a series of unregulated contaminants as required by US EPA in 2023 and 2024, and **no** detections were found. Unregulated contaminants are those that do not have an established drinking water standard. The purpose of sampling for these contaminants is to assist EPA's decision whether these contaminants should be monitored and regulated in the future.

Our Mission

The Commission of Public Works has been producing fresh drinking water for over 100 years for Greer and the surrounding communities. We pride ourselves in producing the best water we can that is both economical to our customers and goes above and beyond the State and Federal requirements with our voluntary water quality goals. As innovative production methods have been developed throughout the industry, Greer CPW has improved its facilities and operations ahead of national standards. Our constant mission is to supply Greer and our customers in Greenville and Spartanburg Counties each and every day with a safe, high quality abundant supply of drinking water.

Our Dedication

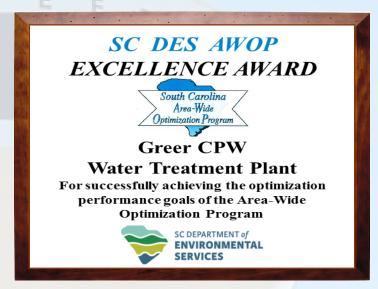
Greer CPW has received numerous awards in water quality over the years, with 2024 being no different as we have satisfied the requirements for the Area-Wide Optimization Program presented by SCDES. The goal of the program is to optimize particle removal and disinfection at all filtration plants to maximize public health protection. AWOP was originally focused on microbial contaminants but has expanded to include a disinfectant byproducts component.

Our Source

CPW draws water from Lake Cunningham and is supplemented by Lake Robinson located on the South Tyger River in Northern Greenville County. There are no industries located above these two reservoirs which cover 1,100 acres with a combined capacity of over five billion gallons. The raw water is pumped directly from Lake Cunningham to CPW's water treatment plant located north of Greer. This water is treated by applying conventional methods of chemical mixing, coagulation, flocculation, sedimentation and filtration. The finished water is then transferred as needed to our customers through our distribution system.



In addition to a clean water source, Lakes Robinson and Cunningham offer recreational opportunities for everybody to enjoy. Picnicking, fishing, limited boating and event hosting are available. Both lakes offer stunning views of the beautiful North Greenville landscape. For park hours, boating & fishing permits, or more information, call the Lake Warden's office at (864) 895-3645.



CPW's Water Treatment Plant has satisfied performance by SCDES for years!

Our Service

The elaborate distribution system is maintained by the Water Operations Department. This department operates and maintains the Commission's six elevated storage tanks, over four hundred miles of distribution main, over seventeen hundred fire hydrants, and over twenty-three thousand customer service connections. Water Department personnel have been certified in Drinking Water Treatment and Distribution by State authorities.

If you would like more information about drinking water treatment or any subject discussed here, please visit our internet website at www.GreerCPW.com or telephone our professionals at the Water Treatment Plant directly at (864) 848-5527.

General Interest Constituents									
Parameter	Units	Average							
Alkalinity	ppm	24.92							
Ammonia	ppm	0.61							
Hardness	ppm	19.25							
 Sodium	ppm	10.00							
рН	SU	8.19							
Phosphate	ppm	0.21							

We use only safe & proven methods to produce our drinking water

The Commission uses only approved chemicals throughout the water treatment process and meets all of the current standards set by US EPA, SCDES, NSF International and ANSI. Our current process filters out biological and natural impurities from our surface water source and treats the water with a chlorine/ammonia combination for disinfection to protect against water-borne illnesses. A small amount of caustic soda or lime is added for pH control, polyphosphate is added for corrosion control, and fluoride is added for tooth decay prevention. As emerging technologies are developed & evaluated, future improvements will be reviewed & guided by our elected Board of Commissioners. Greer CPW produces all of the drinking water within our system.

Abbreviations Used in the Table:

(BDL) -Below the detectable limit of laboratory analysis.

(NA) – Not Applicable or not required.

(ppm) -Parts per million or Milligrams per liter.

(ppb) -Parts per billion or Micrograms per liter.

(ppt) - Parts per trillion or Nanograms per liter.

(NTU) - Nephelometric Turbidity Unit for water clarity.

(Action Level) - the concentration of a contaminant that, if exceeded, triggers treatment or other requirements that a water system must follow.

(HLD)- Highest Level Detected – The maximum found in any sample.

(TT) - Treatment Technique - A treatment technique is a required process intended to reduce the level of a contaminant in drinking water.

(LRAA) - Locational Running Annual Average

(MCL) - Maximum Contaminant Level - The highest level of a known contaminant that is allowed in drinking water. MCLs are set as close to the MCLGs as feasible using the best available treatment technology.

(MCLG) - Maximum Contaminant Level Goal - the level of a contaminant in drinking water below which there is no known or expected risk to health. MCLGs allow for a margin of safety. (MRDL) - Maximum Residual Disinfectant Level—The highest level of a disinfectant allowed in drinking water. There is convincing evidence that addition of a disinfectant is necessary for control of microbial contaminants.

(MRDLG) - Maximum Residual Disinfectant Level Goal—The level of a drinking water disinfectant below which there is no known or expected risk to health. MRDLGs do not reflect the benefits of the use of disinfectants to control microbial contaminants.

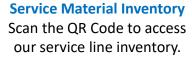
(RAA) - Running Annual Average.

(TOC) - Total Organic Carbon Removal – The percent removal must be at least 1 or the system is in violation.

Water Quality & Conservation Resources

www.greercpw.com www.scdes.gov www.awwa.org www.epa.gov/your-drinking-water https://gis.dhec.sc.gov/watersheds/







How Small Is It? One Part per Billion (ppb) is equal to one second out of 32 years, or one drop of water in an Olympic size pool, or one blade of grass on a football field!

Greer CPW's Water Treatment Plant can produce up to 24 million gallons per day of clean, fresh drinking water.

Did You Know that CPW's water supply comes from man-made lakes? The water we use is naturally replenished by rainwater.

Greer CPW offers information, customer service forms, & water and energy saving tips on our website and social media. Check us out at www.GreerCPW.com















